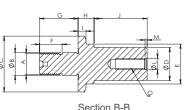
O Grinding Wheel Belt Driven Spindle Specification

Туре	Color	Lubricant	Adapter	A(Ø)	B(mm)	C(mm)	D(mm)	rpm	Diameter (Ø)
FA-90-800-01-F	None	Grease	DV-26	90	265	318.5	-	8000	65 / 150
FA-90-800-01	Green	Grease	DV-22	90	245	297	-	8000	65 / 150
FA-90-1500-01	Red	Grease	DV-16	90	90 245 297		-	15000	35 / 70
FA-90-2000-01	Gold	Grease /Oil gas	DV-14	90	245	294	60	20000	24 / 40
FA-90-3000-01	Blue	Grease /Oil gas	DV-10	90	242.5	292.6	60	30000	15/25
FA-90-4000-01	Purple	Grease /Oil gas	DV-8	90	242.5	292.6	60	40000	12/16
FA-90-5000-01	Orange	Grease /Oil gas	DV-7	90	238.5	276.5	60	50000	9/13
FA-90-6000-01	Bright black		DV-5	90	237.7	275.8	-	60000	6/8
FA-90-8000-01	Bright black	Oil gas	DV-5	90	237.7	275.8	-	80000	6/8
FB-70-2000	Red	Grease	DV-14	70	244.7	293.7	-	20000	24 / 40
FB-70-3000	Gold	Grease	DV-10.5	70	242.5	287.5	-	30000	15/25
FB-70-1000	Blue	Grease	DV-16	70	245	298	-	10000	45/80







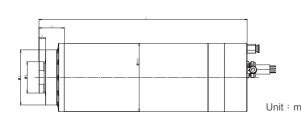


O Adapter Specification

Adapter	Α	B -0.005	C	DxJ	Е	F	G	Н	- 1	K	L	M	0
				Ø40 x 100									
DV-26	M26 x 2P	28	54	Ø60 x 70	-	25	41	15	9	48	11	1.5	M10
				Ø50 x 40									
				Ø40 x 85									
DV-20	M20 x 1.5P	22	20	Ø40 x 60	50	22	40	14	22	45	11	1.5	M10
				Ø50 x 40	Ø50 x 40								
				Ø32 x 100									
DV-16	M16 x 1.5P	17	42	Ø25 x 60	35	17	29	12	17	30	9	1.5	M8 x 1.25P
				Ø25 x 35									
				Ø24 x 80									
DV-14	M14 x 1.5P	15	38	Ø20 x 60	30	17	28	10	15	24	7	1.5	M6 x 1.0P
				Ø16 x 40									
				Ø16 x 40 (M6)									M6 x 1.0P
DV-10	M10 x 1.5P	10.5	30	Ø13 x 30 (M6)	24	15	24	10	10.5	20	7	1.5	M4 x 0.7P
				Ø10 x 25 (M4)									M4 X U.7P
				Ø12 x 35 (M6)							_		M6 x 1.0P
DV-08	M8 x 1.25P	8.5	24	Ø10 x 30 (M4)	18	12	24	10	8.5	18	7	1.5	M4 x 0.7P
				Ø8 x 24 (M4)									1V14 X U./P
				Ø8 x 30 (M4)	4.5			4.0					
DV-07	M7 x 1P	7.5	21	Ø7 x 25 (M3)	15	12	21	10	7.5	16	4.5	1.2	M4 x 0.7P
				Ø6 x 20 (M3)									
				Ø7 x 25 (M3)			40.5						
DV-05	M5 x 0.8P	5.5	20	Ø6 x 20 (M3)	-	10	18.5	9	5.5	15	3.5	1.2	M3 x 0.5P
				Ø5 x 15 (M3)									

O Built-in Spindle Specification

Туре	Color	Adapter	Lubricant	rpm	Ø A (mm)	øB (mm)	C (mm)	øD (mm)	E (mm)	L (mm)	Voltage (V)	S1 Current	S1 Power (kW)	S1 Torque (Nm)
CF1208-15	Green	DV-26	Grease	15000	100	60	55	120	11.5	369	220	21	5.5	6.6
CF1215-30	Blue	DV-22	Grease	30000	97	59	55	120	11.5	337	220	28	7.5	4.9
CF1206-90	Black	DV-08	Oil gas	90000	65	24	44	120	7	224	220	17	4.2	0.5
CF1209-12	Purple	DV-07	Oil gas	120000	60	20	40	120	7	210	200	10	2.5	0.2









CHUAN-YEN CO., LTD.
No. 12, Ln. 547, Sec. 2, Yongping Rd.

Tel:+886-4-2275-0499

Fax:+886-4-2273-7662 E-mail:ccm.trm@msa.hinet.net

No. 12, Ln. 547, Sec. 2, Yongping Rd.,

Taiping Dist., Taichung City 411, Taiwan

COMORK PRECISE MACHINERY CO., LTD. No. 49, Ln. 92, Sec. 3, Yongping Rd., Taiping Dist.,

Taichung City 411, Taiwan

E-mail:ccm.trm@msa.hinet.net

Fax:+886-4-2351-1148





GJ-400 CNC Hybrid ID&OD **Grinding Machine**









Founded in 1997, CCM has devoted to the research and development of grinding processing. As CCM develops state-of-the-art grinding technology, its number of orders drastically increased. CCM then built new factories to expand its production. By integrating internal resources, CCM is able to provide comprehensive services.

2003-2010

By independent R&D of new products, from raw materials to final product, CCM satisfies the market's needs through its one-stop grinding production services. The procurement of Zeiss three-dimensional measuring machines raises product competitiveness.

Relying on Chuan-Yen's technological foundation, Ko-Yen Precise Machinery Co., Ltd. was officially founded on August 5th in response to the needs of the market. In September of the same year, Ko-Yen released the internal grinding spindle series for its private brand CCM, opening a new vista for CNC grinding machines with high-precision, high-performance innovative craftsmanship.

2012-2017

Acquired significant technological breakthroughs, Ko-Yen successfully developed GJ-400 & GO-350 CNC internal cylindrical compound grinding machines, and GO-354 & GO-356 CNC Cylindrical Grinding Machine. The début



A Fisherman's Son Raises the Sails **In Pursuit of Grinding Excellence**

President Quan-ji Zhou was born into a family from Qingkunshen, Taiwan; that relied on the sea for their livelihood. The ever-shifting nature of the ocean shaped General Manager Zhou into a resilient man with sharp intuitions and a desire to excel.

It is through the accumulation of experience that Zhou refined the grinding technology needed to raise his sail of dreams. He has devoted much of what he has learned into machine manufacturing, thereby providing excellent services for upstream clients, as well as meeting the needs of the global grinding industry.

Taking a page out of his own life experiences, President Zhou emphasizes on "the foundation of technology and the sources of achievement" in discovering and cultivating value for the team client users. By giving back to the society, COMORK works alongside its companions in setting the sail for grinding excellence and overcoming challenges in the ever-changing market, thereby creating a future value which benefits all parties.





GJ-400 CNC Hybrid ID & OD Grinding Machine

CNC Internal Cylindrical Compound Grinding Machine

COMORK GJ-400 series CNC hybrid ID&OD grinding machine,both can do ID grinding and OD grinding. And only need clamp one time, then can finish multifaceted processing. Beside make considerabale reduction for equipment cost and labor cost, both can increase efficiency and varied processing.

Machine feature

- Are available to choose various rotation speed spindles, to reach the highest grinding efficiency.
- ID, OD, end face and bevel grinding once for all.
- Dual grinding spindle which is capable to grind inner/outer diameter and end face in one process.
- High rigidity structure, to make sure the best grinding stability.
- This machine equip FANUC Oi-TF controller.
- X, Y, Z axis both mount high degree of precision
- Only need clamp one time, can finish multifaceted
- Non-circular grinding function.(option installation)
- Totally-enclosed casing.



66mm Through Hole **Workhead Spindle (Option)**

Can put the longer and heavier workpiece, and higher rigidity.



Workhead C-axis

With special software, and C-axis can do the non-circular grinding and thread grinding.



Fine Adjustment

The fine adjustment allows for taper corrections in the 1µm range.(Total range ± 20 µm)





















X, Y, Z axis Linear Guide

X, Y, Z axis both mount high degree of precision linear guide.

/lachine Base

High rigidity structure, to make sure the best grinding stability.



Dual Grinding Spindle

Dual grinding spindle which is capable to grind inner/outer diameter and end face in one process. ID,OD,end face and bevel grinding once for all.

- Grinding spindle type:
- Belt driven: 8,000~50,000 rpm
- Built-in motor :8,000~120,000 rpm







Automatic Sensing Function

Monitoring the current of spindle motor, when wheel touch the workpiece, the current strength of spindle motor will rise.By this phenomenon to eliminate empty stroke. And also can reduce human negligence and increase efficiency.



Original pictograming based on FANUC system ,all controls are clearly and engoromically arranged, an important role is played by the manual control unit ,which facilitate setup close to the grinding process. And built-in security settings and error warning,prevent new wrokers keyin error,so new wrokers also can finish setup procedure and manufacture. And built-in security settings and error warning, prevent new wrokers keyin error, so new wrokers also can finish setup procedure and



Customization Operate Panel

For user's idiomatic gestures to design the best operate panel.

Customization Operate Panel

For user's idiomatic gestures to design the best operate panel.

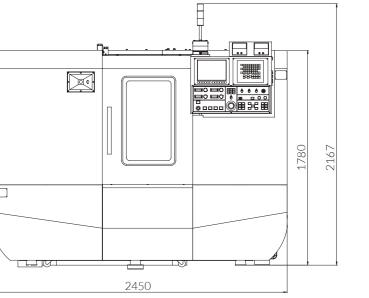
Grinding Our Dream

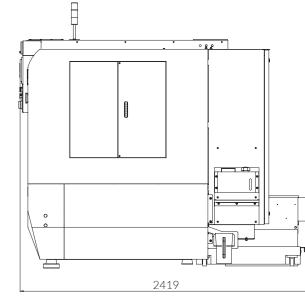
Innovation on the fundmental of grinding. Create the new chapter of grinding craft.

Machine Specification

Туре	GJ-400A	GJ-400B					
Max. Workpiece Diameter	Ø400 mm						
Workhead Revolve Speed	0~1,000 rpm						
Spindle Plane Manual Angle Adjust	+15° & -2°						
Max. Travel : X axis	360 mm						
Max. Travel : Y/Z axis	n						
ID Processing Range	Ø0~310 mm						
Max. ID Length Processing Range	380 x 100 mm						
OD Processing Range	250 mm						
Max. Weight of Workpiece							
X/Y/Z axis Travel Speed	0~10,000 mm/min						
Axis Travel Unit	0.0001 mm						
Workhead Spindle Motor	,	AIF8 / 3,000 1.6 kw Wheel head A-5					
Wheel Spindle Motor	Spindle Motor 3HP 2kw 2P						
Wheel Spindle Speed	need Wheel spindles 8000~50000 rpm (choose two)(Grease)						
Power Requirement	15 kw						
Net weight of Machine	4,500 kgs						

Machine Dimension





Unit: mm